# Temperature Compensated Zener Reference Diode Series

### **Features**

- 1N821-1, 1N823-1, 1N825-1, 1N827-1 and 1N829-1 available in JAN, JANTX, JANTXV, JANS
- Metallurgically Bonded, Double Plug Construction

# **Maximum Ratings**

Operating & Storage Temperature: -65°C to +175°C DC Power Dissipation: 500mW @ +50°C Power Derating: 4 mW / °C above +50°C

# **REVERSE LEAKAGE CURRENT**

 $I_R = 2 \ \mu A @ 25^{\circ}C \& V_R = 3 \ Vdc$ 

# Electrical Specifications @ +25 °C (Unless Otherwise Specified)

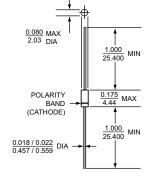
JEDEC TYPE Number	Normal Zener Voltage <sup>V</sup> z @ <sup>I</sup> ZT	Zener Test Current <sup>I</sup> ZT	Maximum Zener Impedance (Note 1) <sup>Z</sup> ZT	Voltage Temperature Stability <sup>3</sup> V <sub>ZT</sub> -55° to +100°C (Note 2)	Effective Temperature Coefficient
(Note 1)	Volts	mA	Ohms	mV	%/°C
1N821	5.9–6.5	7.5	15	96	0.01
1N821A	5.9–6.5	7.5	10	96	0.01
1N822 †	5.9–6.5	7.5	15	96	0.01
1N823	5.9–6.5	7.5	15	48	0.005
1N823A	5.9–6.5	7.5	10	48	0.005
1N824 †	5.9–6.5	7.5	15	48	0.005
1N825	5.9–6.5	7.5	15	19	0.002
1N825A	5.9–6.5	7.5	10	19	0.002
1N826	6.2–6.9	7.5	15	20	0.002
1N827	5.9–6.5	7.5	15	9	0.001
1N827A	5.9–6.5	7.5	10	9	0.001
1N828	6.2–6.9	7.5	15	10	0.001
1N829	5.9—6.5	7.5	15	5	0.0005
1N829A	5.9—6.5	7.5	10	5	0.0005

#### † Double Anode: Electrical Specifications Apply Under Both Bias Polarities.

NOTE 1: Zener impedance is derived by superimposing on IZT A 60Hz rms a.c. current equal to 10% of IZT.

NOTE 2: The maximum allowable change observed over the entire temperature range i.e., the diode voltage will not exceed the specified mV at any discrete temperature between the established limits, per JEDEC standard No. 5.

# **Outline Drawing**






#### LEADED DESIGN DATA

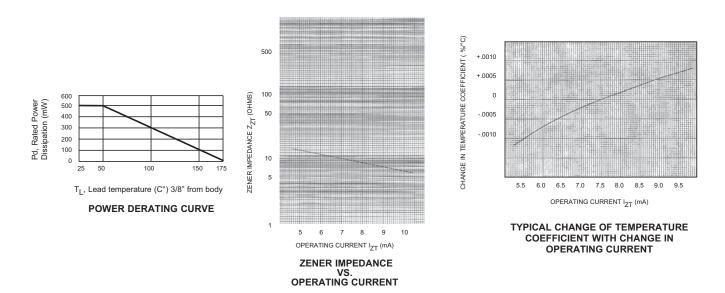
CASE: Hermetically sealed, DO – 35 LEAD MATERIAL: Copper clad steel LEAD FINISH: Tin / Lead POLARITY: Cathode end is banded. MOUNTING POSITION: Any





Revision Date: 11/4/2009 New Product





# Aeroflex / Metelics, Inc.

975 Stewart Drive, Sunnyvale, CA 94085 Tel: (408) 737-8181 Fax: (408) 733-7645

Sales: 888-641-SEMI (7364)

Hi-Rel Components 9 Hampshire Street, Lawrence, MA 01840 Tel: (603) 641-3800 Fax: (978) 683-3264

www.aeroflex.com/metelics-hirelcomponents

www.aeroflex.com/metelics

54 Grenier Field Road, Londonderry, NH 03053 Tel: (603) 641-3800 Fax: (603)-641-3500

metelics-sales@aeroflex.com

Aeroflex / Metelics, Inc. reserves the right to make changes to any products and services herein at any time without notice. Consult Aeroflex or an authorized sales representative to verify that the information in this data sheet is current before using this product. Aeroflex does not assume any responsibility or liability arising out of the application or use of any product or service described herein, except as expressly agreed to in writing by Aeroflex; nor does the purchase, lease, or use of a product or service from Aeroflex convey a license under any patent rights, copyrights, trademark rights, or any other of the intellectual rights of Aeroflex or of third parties.

Copyright 2010 Aeroflex / Metelics. All rights reserved.





Our passion for performance is defined by three attributes represented by these three icons: solution-minded, performance-driven and customer-focused.